"This is KS1G Bicycle mobile"

Steve Greene
KS1G
ks1g@arrl.net

What is "Bike Mobile Radio"?

Not this (Ellen would never agree!)....



Not that Steve*!... (I have my pride)



(*Steve Roberts, N4RVE)

More like this....



Why?

- Combine two favorite activities cycling and ham radio.
 - Casual operation, drive time/commute
 - Public Service/event support
 - Contests (VA QSO Party)
- Solve the technical & operating challenges
- Fun!

Getting Started

What do you want to do?

- VHF, HF, DC-Daylight?
- Portable/Rover? In-Motion?
- How much to make bike into a radio station? How many permanent (not quickly removed) changes to the bike?
 - Minimal road bike for special events
 - Regular drive-time commuter
 - All-up HF for VA QSO Party

SAFETY FIRST!

- RIDE FIRST. LISTEN SECOND. YAK THIRD.
- No compromises to safe operation of the bike
 - Stuff comes loose! Wires fall into wheels & drivetrain.
 - Radios & extra weight change how bike handles.
 - Wires connect you to the radio and the bike
 - Antennas can strike other objects, people, OVERHEAD WIRES!
 - RF Safety for operator and bystanders
 - Battery safety Fusing, charging, spills

Bike-Specific Stuff

- A bike is a severe, outdoor, high-vibration environment for electronics
 - Murphy says:

"Anything that can shake loose or fall off will!"

- Rough on radios, connectors, antennas, mounting hardware
- Equipment is exposed to weather, sun, theft
- Limited space, weight, poor RF ground

VHF/UHF

- Easiest way to start
 - VHF or multiband hand-held radio
 - Self-contained, many are weather-resistant
 - Mount on handlebars, place in a bag, carry on clothing
 - Best IMO is a RAM-MOUNT system on the handlebars.
 - Headset (noise cancelling) with PTT
 - ESSENTIAL for in-motion use
 - Speaker mikes require one hand and are too easily dropped into wheels!
 - Noise cancellation and wind screen improves readablilty
 - Mount PTT switch on handlebars near brake & shift levers.
 - VOX may not work breathing, traffic noise, yelling will set it off
 - Cover 1-ear ONLY (safety and it's the law)
 - Antennas
 - ¼ wave (with ground/counterpoise), ½ wave "no ground" whip, J-poles
 - Ground-independent antennas work the best
 - Use strain relief direct-mount SMA whips break connectors!
 - Amplifier
 - 5W plenty near repeaters, 20-35W amplifier in fringe areas & simplex

HF

- More of a challenge everything is bigger!
 - Radios not intended for exposed mounting on handlebars
 - Mobile antennas are inefficient
 - Power. More = Bigger Battery = Heavy!
 - It can be done
 - QRP is easier, HFPack amp for 25-35W
 - Compact rigs with remote front panel (FT-857)
 - In-motion very feasible on higher bands
 - SSB typical. Many folks use CW! Digital still rare.
 - Contests, rare counties, special events good for >+3dB!

HF Antennas

 Requirements: Lightweight, rugged, does not harm bike handling; safety of rider, other people, property

Mobile:

- Small mobile antennas are inefficient on cars, bike is worse
- Limited antenna size, placement, poor RF ground
- Popular loaded mobile verticals Hamsticks, MP-1, Buddistick
- Simple & works 102" whip + manual or auto tuner (Elecraft T1)

Portable:

- Larger verticals with counterpoise/radials
- Loaded dipoles (Buddipole)
- End and center-fed wires, use trees or lightweight masts/poles
- Anything you're willing to carry on bike

My Bike-Mobile Station(s)

- Public service events (Reston Century)
 - VHF simplex, UHF (near RTC)
 - APRS "useful/nice to have"
 - Operate self-contained for 8-10 hrs
 - Be able to monitor the net while in motion
- Commuting
 - VHF/UHF repeaters, all-weather, easy to switch bikes
 - Like the century ride support, shorter operating time
 - Yak while in motion desirable
- Virginia QSO Party
 - Multi-band HF + VHF, stationary mobile or rover-style

Commute, Century Rides

- Radio VX8 HT, spare battery, Bluetooth headset, speaker mike (GPS and backup the headset).
 - Previously VX5 HT, headset, Byonics APRS tracker.
 - Add small amplifier for better coverage
 - Heavier, bigger, more complicated
- Antenna Larsen 2M ½-wave (no ground plane required), homebrew ¼ wave, long HT whip, bike flagpole J-pole
 - Larsen has the best demonstrated performance, size, mounting location, weight
 - Attached to a behind-seat water bottle mount
 - Inspired by <u>Great Ohio Bike Adventure (GOBA)</u> comms
 - ¼ wave whip is simple & cheap, but lacks range

2010 Reston Century "Bike 1"



VX8 on RAM-Mount. Speaker mike for GPS, backup (not in motion!) when BT headset battery runs out

This is KS1G Bicycle mobile"

Byonics APRS tracker & ¼-wave whip on bottle holder (under plastic rain bag)

Murphy Strikes! (Duct tape to the rescue!)



Duct tape field repair after a critical attachment holding the APRS tracker to the bike failed 10 miles earlier when a lock washer didn't (do it's job)!

I now use lock nuts that don't fall off at mile 20 of a 100 mile ride!

Evolution: 2003 - 2012















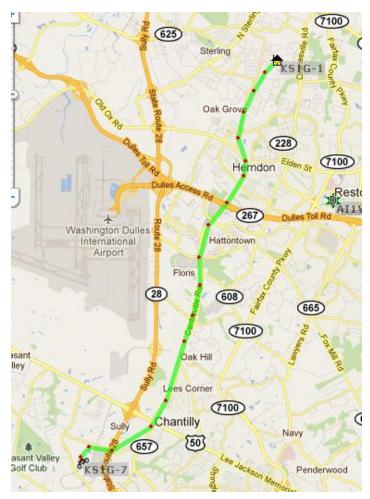


?? 2011 2012 (VA QSOP)

Century Communications Support - Bike Mobile Voice & APRS

	2010	2011
Radio & Handlebar Mount	Yaesu VX8 @ ~4W RAM-HOL-BC1U on RAP-274-1U (EZ-ON/OFF) or RAP-SB-187U (EZ Strap)	Yaesu VX8 w. GPS RAM-HOL-BC1U on RAP-274-1U (EZ-ON/OFF) or RAP-SB-187U (EZ Strap)
Headset	Plantronics Voyager Pro, speaker mike	Voyager Pro, portable "Mintyboost" recharger
Antenna	Larsen HW-1 "no ground" on seat- back bottle holder	Larsen HW-1 "no ground" on seat- back bottle holder
Amplifier	None	Mirage B23G @ 18-30W (depends on VX8 power level)
External Battery	None, carry spare VX8 pack	6.6 AH LiFePO4 in water bottle (batteryspace.com)
APRS	Tracker: Byonics MicroTrak, 8xAA batteries, 1/4w whip on seat-back bottle holder	VX8 built-in APRS
Weight	+ ??? Byonics Tracker	+ 30oz battery, 32 oz ??? amp
Coverage	Many gaps & drop-outs	Pretty solid

More dB = HUGE Difference!



(Using APRS data @ findu.com to compare changes in coverage)

- Add amplifier
 - Daiwa LA-2035R
 - 7AH SLA battery (Heavy! 5-6#)
 - VX-8 @1W -> ~18W out @ estimated 2.5A
 - +6.5dB vs. "barefoot" HT (~4W)
- Vastly improved APRS coverage (even with no packets while talking)
- Improved voice coverage, too
 - WA4TXE/R: Minimal dropouts, better audio - reduced mike gain stops noise processor clipping
- But SLA Battery impractical
 - Too big/heavy on road bike
 - I want a lighter battery for commute, too!

So where do you put an amp and a **BIG HEAVY** battery on a road bike?

- You DON'T Get battery with better size & weight specs
 - NO RACK, space for a jumbo seat bag taken by bottle holders
 - Battery 6.6AH LiFePO4 in a bike bottle (batteryspace.com)
- Amp mount simple & (I think) creative:
 - Small handlebar bag plus a bracket to stabilize bag
 - Provides some weather protection and vibration isolation. Amp ventilation may be a problem (talk less!)
- Estimated weight penalty: 1# for battery, 1# for amp, 1# for rest.
 - Measured: battery @ 1# 14oz, vs. full water bottle @ 1# 10oz

Daily Battery Requirements

- Daily Commute Assumptions:
 - VX8 @ 1W -> 18W from amplifier, 2.5A @ 12V
 - 2 Hr operating time/day (commute x 2)
 - 25% transmit cycle (0.5 hrs) for voice
 - APRS –1 beacon/2 minutes (assume 2 sec/beacon)
 - 50% margin (extra talking, cold/hot temps, NiMH discharge curve)

```
2 Hr x 25% x 2.5A = 1.25 AH
+ 2 Hr x (60/2) x (2/60/60) = 0.03 AH
+50 % = 0.64 AH
TOTAL = 1.92 AH
```

- 2AH battery is MUCH lighter 2 pounds vs. 5.5 (SLA)!
 - Or ~6AH NiMH, larger LiFePO4 @ 2-3 pounds, "A123" LiFePO4 < 1 pound.

Maximum Battery Requirements

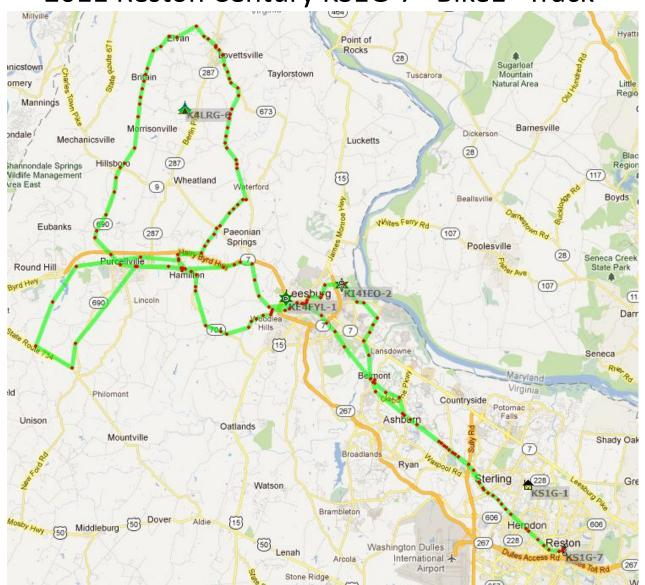
- Century Communications Support Assumptions
 - VX8 @ 1W -> 18W from amplifier, 2.5A @ 12V
 - 8 Hr total, need 6 Hr operating time (no amp for 1st and last hour)
 - 10% transmit cycle (1.2 hrs) for voice
 - HT draws 0.24A from battery for receive, 1.7A @ 5W, 0.5A @ 1W
 - APRS 1 beacon/2 minutes (assume 2 sec/beacon)
 - 25% margin (extra talking, discharge curve)

```
8 \text{ Hr x } 0.1 \text{ x } 2.5 \text{A} = 2.00 \text{ AH}
+ 8 \text{ Hr x } (60/2) \text{ x } (2/60/60) = 0.13 \text{ AH}
+ 8 \text{ Hr x } 0.24 + 0.1 \text{x} (2 \text{ Hr x } 1.7 + 6 \text{ Hr x } 0.5) = 2.56 \text{ AH}
+25 \% = 1.17 \text{ AH}
+25 \% = 5.86 \text{ AH}
```

- 6.6 AH LiFePO4 @ 1.7 pounds (Batteryspace.com bike bottle package)
 - Save power use HT internal battery, turn off amp when not needed
- Future solar charging during day is feasible (although I don't need it)

It Works!


2011 Reston Century KS1G-7 "Bike1" Track



HF Mobile –VA QSO Party

- FT-817 (bracket clamped to handlebars), external SLA or spare battery, Heil Traveler headset
 - Mounting bracket no longer made, equivalent can be built
- MP-1 manual-adjust screwdriver antenna
 - In-motion: 12" base rod, 3'-4' flexible top whip
 - Stationary: MFJ 12' telescoping rod replaces flexible whip
- Adjust MP-1 tuning after QSY, Elecraft T-1 tuner
- Batteries, gear in rack trunk
- HFPacker amplifier
 - Less operating time/bigger battery, no QRP multiplier

VA QSO Party HF Station (2010)



Log sheet clipboard

VX8 on RAM-Mount

FT-817, Mountain Ops mobile bracket & handlebar gadget mount



Evolution – 2012 VA QSO Party


<u>Same</u>:

- Radios, Antennas
 - FT-817, VX8, handlebar mounts.
 - HF 22" Hustler base rod, MP-1 coil, MFJ 12' whip
 - VHF Larsen HW-1
 - NMO, 3/8x24 antenna mounts bolted to rear rack

Changes:

- HFPacker 25-35W amplifier
- LiFePO4 batteries for amplifier & radio
- Activate more counties/cities
 - W&OD, Four Mile Run connect ALX, ARL, FCX, FFX, LDN

KS1G/M 2012 VA QSO Party



2012 VA QSO Party



Results – 2012 VA QSO Party

- Approx. 14 hours total operating time
 - Not including transit time between locations
- 122 QSOs
- Activated 5 counties/cities: ALX, ARL, FCX, FFX, LDN
- Plenty of battery power, good signal reports on 40M and 20M
- Murphy paid a visit TWO flat tires (don't forget the non-radio bits of the station!)

Trailer = Bigger Station







NFON Field Day 2009 - http://groups.yahoo.com/group/BMHA/photos/album/471124015/pic/list Burley Nomad Trailer, Buddistick, FT-817

Hints & Kinks

- Cycling is hard on mechanical connections and connectors
 - Loctite and lock nuts are your friends. Lock washers are false friends.
 - Provide strain relief for power & RF cables
 - Subminiature coax breaks more easily than RG58
 - I am now a big fan of crimp connectors, heat shrink tubing, and Velcro strips!
- Stuff will break miles from anywhere
 - Carry tools to fix bike, cut, safely stow broken mounts, cables, antennas, ...
- The bottom end gets wet, too
 - Protect anything that's exposed from rain & road spray
- Cycling, like talking, is an aerobic activity
 - Breath_for_Biking + Breath_for_Talking <= Breath_Capacity
 - I don't doing think both at once is a recommended training method!
- Bike flags are good antenna support but move around A LOT!
 - Be aware of what/who is above and alongside
- A telescoping hiking stick makes a very effective bike-stand
- Biking with a 2-way radio is unusual
 - Have a simple answer for "what's that?"

Future of Bicycle Mobile Radio

- More capable compact portable radios
 - VX8, TD72A combine voice & APRS in one unit
 - 100W HF+ with remote-able faceplate (FT857, etc.)
 - Digital modes (built-into radio, smartphone)
 - Small multi-mode QRP rigs Elecraft KX3
- Bluetooth no wires connecting you to the bike!
- Lighter, higher capacity batteries LiFePO4, etc.
- Small amplifiers (HFPacker, Elecraft, etc.)
- Physics of antennas & batteries remain limiters!

I WANT ONE! — Elecraft KX3



- 160-6 meters, SSB/CW/DATA/AM/FM modes
- 10 W PEP (100 W with KXPA100 amp)
- Only 1.5 pounds (0.7 kg)
- Current drain as low as 150 mA

- Internal wide-range antenna tuner (ATU) and battery options; built-in speaker
- Advanced DSP
- Software-defined radio (SDR) architecture *plus* roofing filters (KXFL3) for excellent dynamic range
- Operate data modes (PSK31/RTTY) without a PC

More Information

- **BMHA** Bicycle Mobile Hams of America
 - Website http://bmha-hams.org/,
 - Yahoo group http://groups.yahoo.com/group/BMHA/
- Hfpack Pedestrian-portable/mobile HF
 - Website http://www.hfpack.com/,
 - Yahoo group http://groups.yahoo.com/group/hfpack
- Other Yahoo & Google groups, QRZ.com, Ehams, etc.
 - Rig and equipment-specific lists and forums: Buddipole, FT817,
 FT857, Elecraft, QRP-L,....
- RAM-Mounts http://www.ram-mount.com/
 - Equipment mounts for almost anything
 - Mounts handheld radio on handlebars
 - <u>RAM-HOL-BC1U</u> Belt Clip Holder
 - RAP-274-1U (EZ-ON/OFF), RAP-SB-187U (EZ Strap), motorcycle mounts

Ride Safe! & 73, de KS1G/4







"This is KS1G Bicycle mobile"